MACTECH OFFSHORE PORTABLE MACHINING SOLUTIONS


Subsea and Topside Multi-String Casing and Structure Cutting

Diamond Wire Saw Features

- Use for cutting multi-string casing, structures, and any large, heavy material. All models can cut in any orientation.
- Models available to cut 4-1/2 to 102 inch pipe and structures.
- Rigid frames makes repeatability and backcutting easier and more accurate.
- Powerful drives cut through the toughest steel and aggregates, with less hang-ups.
- Compact and lightweight designs takes less deck space and reduces excavation for BML cuts.
- Continuous loop diamond wire resists breaking, makes multiple cuts with a single wire. Cuts faster and lasts longer than electroplated/ sintered wire.



Multi-String Cut made with Mactech's DWS-26i Diamond Wire Saw



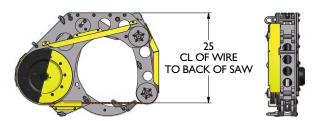
DWS-16co Cut-off Saw

Mactech offers a range of Diamond Wire Saws for subsea and topside cutting of a variety of materials and projects. Ideal for cutting multi-string applications or heavy wall legs and cross members. Typical uses include offshore decommissioning, and subsea or topside maintenance. The compact and robust design creates an ideal cutting environment, reducing setup, installation, and removal time – saving you time and money.

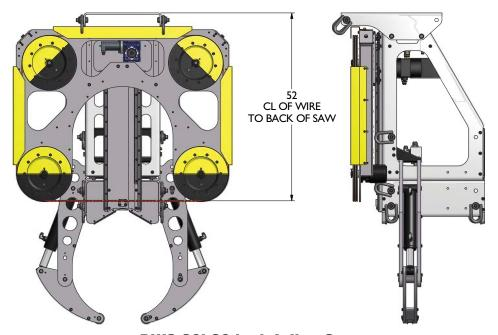
Find the saw you need knowing Mactech diamond wire saws are easily customized and adaptable to specific project needs. Our versatile range includes the ultracompact and lightweight DWS-16co, to the large diameter capacity DWS-102i. The unique DWS-40a articulating diamond wire saw is designed for below-the-mudline or low clearance cuts. ROV compatibility allows for deepwater cutting and maintenance. All of Mactech's Diamond Wire Saws are designed to give you maximum cutting range flexibility, small footprint and reliable operation.



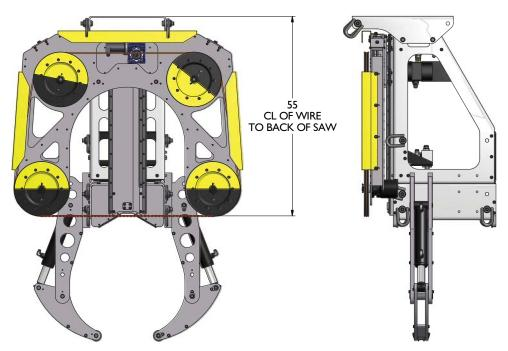
MACTECH OFFSHORE PORTABLE MACHINING SOLUTIONS



DWS-16co 16 inch Cut-off Saw

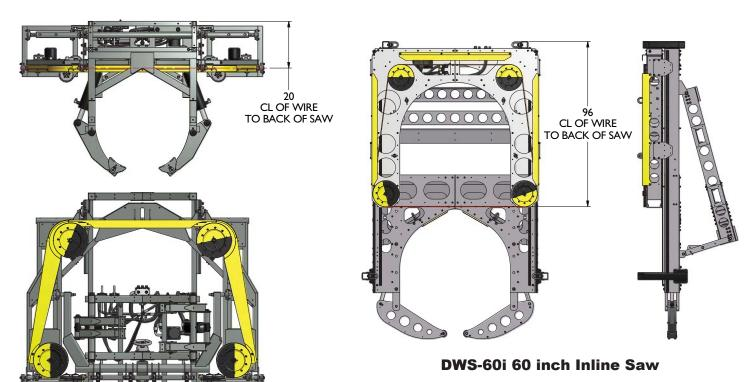


DWS-26i 26 inch Inline Saw

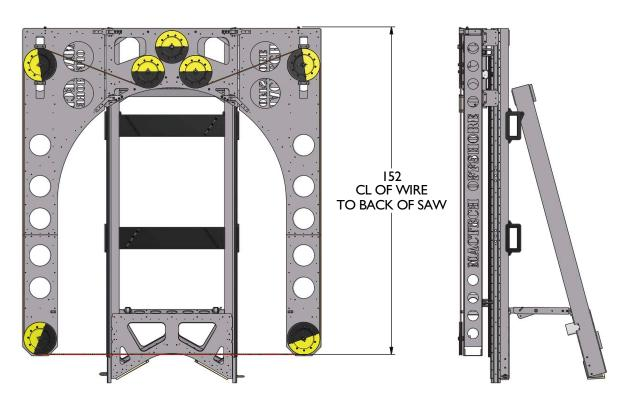


DWS-30i 30 inch Inline Saw

MACTECH OFFSHORE PORTABLE MACHINING SOLUTIONS



DWS-40a 40 inch Articulating Saw



DWS-102i 102 inch Inline Saw

MACTECH OFFSHORE PORTABLE MACHINING SOLUTIONS

Model	DWS-16co Cut-off Saw	DWS-26i Inline Frame	DWS-30i Inline Frame	DWS-40a Articulating Frame	DWS-60i Inline Frame	DWS-102i Inline Frame
Clamp Capacity Diameter	4-1/2 to 16 inches	8 to 26 inches	16 to 30 inches	22 to 40 inches	26 to 60 inches	48 to 102 inches
Operating Dimensions (LxWxH)	43 x 24 x 10 inches	86 x 61 x 40 inches	86 x 65 x 40 inches	86 x 107 x 55 inches	165 x 98 x 55 inches	165 x 138 x 69 inches
Shipping Dimensions (LxWxH)	60 x 48 x 36 inches	86 x 61 x 43 inches	86 x 65 x 43 inches	86 x 107 x 60 inches	145 x 98 x 33 inches	165 x 60 x 73 inches
Operating Weight	210 lbs	1025 lbs	1050 lbs	2400 lbs	2575 lbs	2375 lbs
Shipping Weight	650 lbs	1325 lbs	1350 lbs	2550 lbs	2575 lbs	2450 lbs

All Diamond Wire Saw services include spare parts kit and control cart. Hose reels and hydraulic power supplies are also available.



Spare Parts Kit



Control Cart

